Raytek Compact Series

Highlights

- Multiple sensor design (up to 8 heads for 1 box) •
- Plug & Play (automatic head detection from the box)
- High temperature resistance for the head up to 180°C . (356°F) without cooling
- Multiple spectral ranges covered by one sensor model •
- Extended temperature range for LT head up to 1000°C . (1832°F)
- Dedicated 5 µm head for measuring of glass •
- Laser sighting for 1M/2M sensing heads .
- Spot sizes down to 0.5 mm (0.02 in) with Close Focus . Lens
- Fast 10 ms response time
- Industrial rugged head cable (PUR): Silicone and Halogen . free, resistant against oil, bases, and acids
- Networkable OEM head model (without a box)
- Intrinsically safe sensing heads with dedicated Ex-power supply

Measurement Specifica	itions
Temperature Range LTS02, LTS10, LTH10 LTS20, LTF, LTH20 G5 2M 1M	-40 to 600°C (-40 to 1112°F) 0 to 1000°C (32 to 1832°F) 250 to 1650°C (482 to 3002°F) 250 to 1400°C (482 to 2552°F) 500 to 1800°C (932 to 3272°F)
Spectral Response LT G5 2M 1M	8 – 14 μm 5 μm 1.6 μm 1 μm
Optical Resolution ¹ LTS (standard) LTH LTF (fast) G5 1M, 2M	2:1, 10:1, 22:1 typ. (21:1 guaranteed) 10:1, 22:1 typ. (21:1 guaranteed) 10:1 10:1 100:1
Accuracy ² LT, G5 1M, 2M	± (1% of reading or 1°C) ^{3,4} ± (0.5% of reading + 2°C)
Repeatability LT, G5 1M, 2M	± 0.5% of reading or ± 0.5°C ³ ± (0.25% of reading + 1°C)
Temperature Coefficient LT, G5 1M, 2M	\pm 0.05 K / K or \pm 0.05% / K of reading 3 \pm 0.01% / K of reading
Response Time⁵ LTS (standard), LTH LTF (fast) G5 1M, 2M	130 ms 20 ms 130 ms 10 ms
Emissivity ε	0.100 to 1.100
Transmission	0.100 to 1.000
Signal Processing	Peak hold, valley hold, adjustable up to 998 s variable averaging filter

 1 90% energy 2 at ambient temperature 23°C ± 5°C (73°F ±9°F), ϵ = 1.0, and calibration geometry 3 whichever is greater

⁴ ± 2°C (± 4°F) for target temperatures < 20°C (68°F) ⁵ 90% value

MI3 Heads

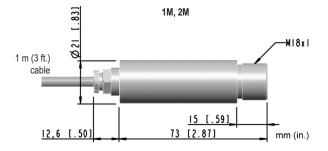
Datasheet



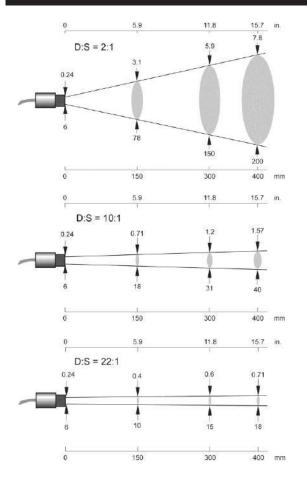
General Specification	S
Ambient Temperature LT, G5 I TH	-10 to 120°C (14 to 248°F)
1M, 2M Laser (1M, 2M)	-10 to 180°C (14 to 356°F) 0 to 120°C (32 to 248°F) automatic switch off at 65°C (149°F)
Storage Temperature	
LTH all other models	-20 to 180°C (-4 to 356°F) -20 to 120°C (-4 to 248°F)
Environmental Rating	IP65 (NEMA-4)
EMC	EN 61326-1:2006

Dimensions

LT, G5 Ø 14 (.55) M 12x1 1 m (3 ft.) cable 17 (.67) 11 (.43) 28 (1.1) mm (in)







Accessories

Accessories include items that may be ordered at any time and added on-site:

- Adjustable Bracket (LT, G5: XXXMIACAB / 1M, 2M: XXXMI3100ADJB)
- Fixed Bracket (LT, G5: XXXMIACFB / 1M, 2M: XXXMI3100FB)
- Isolation Kit for Fixed Bracket (1M, 2M: XXXMI3100ISOKIT)
- Air Purge (LT, G5: XXXMIACAJ / 1M, 2M: XXXMI3100AP)
- Air Cooling Jacket (XXXMIACCJ: 0.8 m/2.6 ft, XXXMIACCJ1: 2.8 m/9.2 ft) for ambient temperatures up to 200°C/392°F (LT, G5 only)
- Close Focus Lens (LT, G5: XXXMI3ACCFL)
- Protective Window (LT, G5: XXXMIACPW / 1M, 2M: XXXMI3100PW)

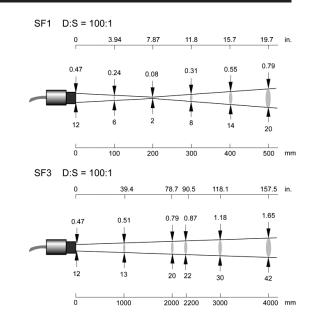
Air Purge Jacket



for LT, G5 heads (XXXMIACAJ)



for 1M, 2M heads (XXXMI3100AP)



Intrinsic Safety



Intrinsically safe sensing heads (MI3...IS): II 2G Ex ib IIC T4 Gb (gas) II 2D Ex ib IIIC T135°C Db (dust)

Ex Power supply (MI3ACIS): II (2)G [Ex ib Gb] IIB (gas) (Ex)

II (2)D [Ex ib Db] IIIC (dust)

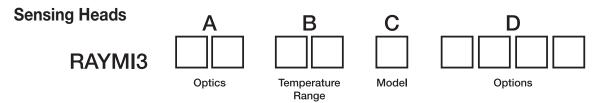
Options

Options must be specified at time of order.

- Longer head cable lengths: 3 m, 8 m, 15 m, 30 m (9.8, 26, 49, 98 ft.)
- Water cooled housing (1M, 2M heads)
- Networkable OEM sensing head without the need for a box

Water Cooled Housing (1M, 2M)





Each MI3 sensor system is comprised of (1) MI3 sensing head and (1) MI3COMM or MI3MCOMM communication module. The sensing head includes one mounting nut and 1m (3.3ft) cable. Longer cables up to 30 m (100ft) maximum are available and must be specified at time of order. The MI3 sensing head and MI3COMM box are ordered as separate items.

Model	Description	
RAYMI3	Miniature infrared sensing head with 1 meter (3.3ft) cable	
Code A	Optical Resolution	
02	2:1 20	22:1
10	10:1	
Code B	Temperature Range	
LT	-40°C to 600°C (-40°F to 1112°F) Note: 0°C to 1000°C (32°F to	1832°F) for LTF and LTS 22:1 models
G5	250°C to 1650°C (482°F to 3002°F)	
Code C	Model	
S	Standard sensing head, 120°C (248°F) maximum ambient	
F	Fast response sensing head, 20 mSec response time, 120°C (2	48°F) maximum ambient (10:1 head only)
Н	High ambient sensing head, up to 180°C (356°F)	
Code D	Options	
CB3	3m (10ft) cable CB15	15m (49ft) cable
CB8	8m (26ft) cable CB30	30m (98ft) cable

Communication Boxes

Model	Description
RAYMI3COMM	MI3 IR thermometer communication box with USB 2.0 communications, cast zinc housing and user-interface
RAYMI3COMM4	MI3 IR thermometer communication box with USB 2.0 communications and RS-485 communication option, cast zinc housing and user-interface
RAYMI3COMMM	MI3 IR thermometer communication box with USB 2.0 communications and Modbus communication option, cast zinc housing and user-interface
RAYMI3COMMP	MI3 IR thermometer communication box with USB 2.0 communications and Profibus communication option, cast zinc housing and user-interface
RAYMI3MCOMM	Modular DIN mountable 4-channel IR communication box with user interface, USB 2.0 and RS485 communications
RAYMI3MCOMMM	Modular DIN mountable 4-channel IR communication box with user interface, USB 2.0 and Modbus communications
RAYMI3MCOMMP	Modular DIN mountable 4-channel IR communication box with user interface, USB 2.0 and Profibus communications
RAYMI3MCOMMN	Modular DIN mountable 4-channel IR communication box with no user interface, display or RS485 interfaceIncludes USB 2.0 and alarm relay, only
RAYMI3MCOMMA	Modular DIN mountable 4-channel IR communication box with user interface, USB 2.0 and 4 galvanic isolated analog outputs
RAYMI3COMME	MI3 IR thermometer communication box with USB 2.0 communications and Ethernet communication and built in HTTP-Server option, cast zinc housing and user-interface
RAYMI3COMMPN	MI3 IR thermometer communication box with USB 2.0 communications and Profinet communication, cast zinc housing and user-interface
RAYMI3MCOMME	Modular DIN mountable 4-channel IR communication box with user interface, USB 2.0 and Ethernet interface with built-in HTTP-Server.
RAYMI3MCOMMPN	Modular DIN mountable 4-channel IR communication box with user interface, USB 2.0 and Profinet interface.

Each MI3 sensor system is comprised of (1) MI3 sensing head and (1) MI3COMM or MI3MCOMM communication module. The sensing head includes one mounting nut and 1m (3.3ft) cable. Longer cables up to 15 m (50ft) maximum are available and must be specified at time of order. The MI3 sensing head and MI3COMM box are ordered as separate items.

Model	Description
RAYMI3	Miniature infrared sensing head with 1m (3.3ft) cable
	• • • •
Code A	Optical Resolution
100	100:1
Code B	Temperature Range
1M	500°C to 1800°C (932°F to 3272°F)
2M	250°C to 1400°C (482°F to 2552°F)
Code C	Optical Focus
SF1	200mm focus distance
SF3	2,200mm focus distance
Code D	Options
CB3	3m (10ft) cable
CB8	8m (26ft) cable
CB15	15m (50ft) cable

Communication Boxes

Model	Description
RAYMI3COMM	MI3 IR thermometer communication box with USB 2.0 communications, cast zinc housing and user-interface
RAYMI3COMM4	MI3 IR thermometer communication box with USB 2.0 communications and RS-485 communication option, cast zinc housing and user-interface
RAYMI3COMMM	MI3 IR thermometer communication box with USB 2.0 communications and Modbus communication option, cast zinc housing and user-interface
RAYMI3COMMP	MI3 IR thermometer communication box with USB 2.0 communications and Profibus communication option, cast zinc housing and user-interface
RAYMI3MCOMM	Modular DIN mountable 4-channel IR communication box with user interface, USB 2.0 and RS485 communications
RAYMI3MCOMMM	Modular DIN mountable 4-channel IR communication box with user interface, USB 2.0 and Modbus communications
RAYMI3MCOMMP	Modular DIN mountable 4-channel IR communication box with user interface, USB 2.0 and Profibus communications
RAYMI3MCOMMN	Modular DIN mountable 4-channel IR communication box with no user interface, display or RS485 interfaceIncludes USB 2.0 and alarm relay, only
RAYMI3MCOMMA	Modular DIN mountable 4-channel IR communication box with user interface, USB 2.0 and 4 galvanic isolated analog outputs
RAYMI3COMME	MI3 IR thermometer communication box with USB 2.0 communications and Ethernet communication and built in HTTP-Server option, cast zinc housing and user-interface
RAYMI3COMMPN	MI3 IR thermometer communication box with USB 2.0 communications and Profinet communication, cast zinc housing and user-interface
RAYMI3MCOMME	Modular DIN mountable 4-channel IR communication box with user interface, USB 2.0 and Ethernet interface with built-in HTTP-Server.
RAYMI3MCOMMPN	Modular DIN mountable 4-channel IR communication box with user interface, USB 2.0 and Profinet interface.

The Worldwide Leader in Noncontact Temperature Measurement

Raytek Corporation Worldwide Headquarters

Santa Cruz, CA USA Tel: 1 800 227 8074 (USA and Canada, only) 1 831 458 3900 solutions@raytek.com

Raytek is an ISO 9001 certified company

European Headquarters

Berlin, Germany Tel: 49 30 4 78 00 80 raytek@raytek.de China Headquarters

Beijing, China Tel: 8610 6438 4691 info@raytek.com.cn

To find a Raytek office near you, please visit www.raytek.com

Worldwide Service

Raytek offers services, including repair and calibration. For more information, contact your local office or e-mail support@raytek.com









www.raytek.com

© 2015 Raytek Corporation (4106811 Rev E) 4/2015 Raytek, the Raytek logo and DataTemp are registered trademarks of Raytek Corporation. Modbus is a registered trademark of the Modbus Organization, Inc Specifications subject to change without notice.